

Report on the thesis wizard





This guide has been developed by the EDURES project partners within the project:

EDURES: Technology education in the digital era supported by the significant use of research results

Intellectual Output 2: Development of the digital platform methodologies for utilization of research results in technology education.

Intellectual Output 2 lead:

POLITECHNIKA RZESZOWSKA IM. IGNACEGO ŁUKASIEWICZA

Project partners:

- POLITECHNIKA RZESZOWSKA IM. IGNACEGO ŁUKASIEWICZA
- CENTOFORM SRL
- NATIONAL TECHNICAL UNIVERSITY OF ATHENS NTUA
- HOCHSCHULE FURTWANGEN

Programme: Erasmus+

Key Action: Cooperation for innovation and the exchange of good practices

Action Type: Strategic Partnerships for higher education

Number of the project: 2020-1-PL01-KA203-082219

Webpage of the project: http://edures.prz.edu.pl

Project card: https://ec.europa.eu/programmes/erasmus-plus/projects/eplus-project-

details/#project/2020-1-PL01-KA203-082219



Any support the European Commission for the production of this guide does not constitute an endorsement of the contents which reflects the views only of the authors, and the Commission and the National Agency cannot be held responsible for any use which may be made of the information contained therein.



OUTPUT 2: DATABASE - REPORT

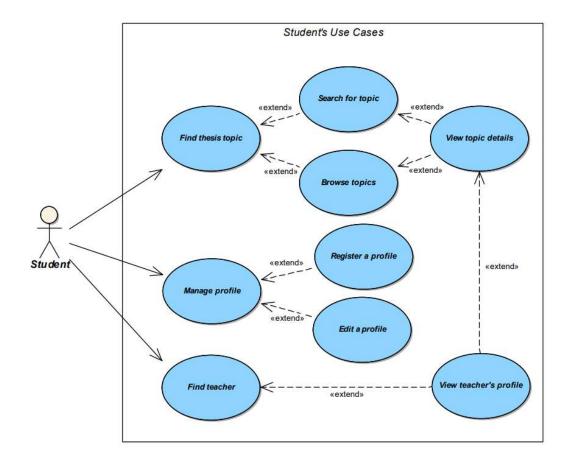
1. Vision of the solution

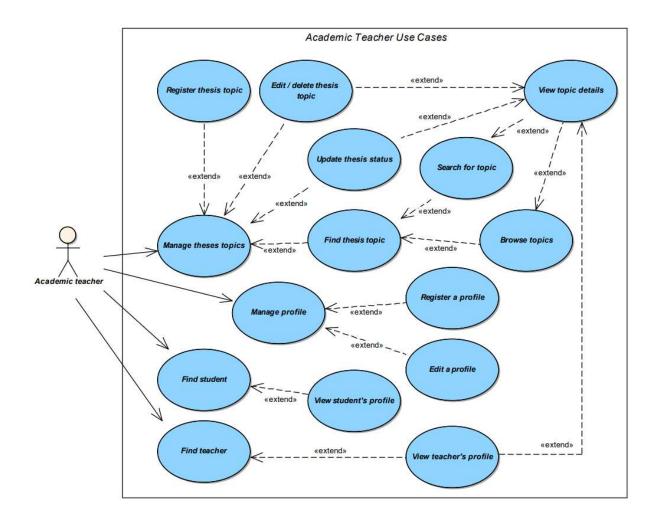
Thesis Wizard website was created for students looking for a supervisor and academic teacher conducting diploma theses (engineering, bachelor and master's). This website allows supervisors to publish their theses topics and students to find a thesis topic closely related to their interests and field of study, with a supervisor in accordance with his/her area of research and finally to establish rules for further cooperation. The platform should accelerate the process of selecting a supervisor and increase its accuracy, which will positively influence the level of students' involvement and satisfaction during the entire process of writing the diploma thesis.

Thesis Wizard is a responsive web application, implemented as a universal module, which can be implemented in the IT infrastructure of each partner university after meeting the technical requirements.

2. Solution scope

Two user roles have been defined on the website - teacher and student. Use cases for each of the roles are presented below.





3. List of solution's features

Thesis Wizard website offers the following features for users:

a) Teacher registration

Teacher can create account by completing "Teacher registration" form. Information such as first name, last name, e-mail address, password, academic degree and university name is required to successful completion of the registration process.

b) Student registration

Student have to completing "Student registration" form in order to create account. This process requires providing first name, last name, e-mail address, password and university name by student.

Full activation of the teacher or student account requires confirmation of registration by clicking the link received in welcome email.

c) Theses topics publication

This feature allows Teacher to adding new thesis topic. It uses a form called "Add new thesis topic" which contains some details of the proposed thesis and information about field of study and specialization for which the thesis is dedicated.

d) Presentation of theses topics

All published theses topics are presenting as a list in subpage called "Catalog" which is available only for logged in users. Each item of the list contains the following information: thesis topic, fragment of its description, thesis type and personal information of supervisor. Users can check all the details of thesis topic by selecting the "Read more" button.

e) Search for thesis topic

In subpage "Catalog" the website search engine is available. Thanks to the possibility of typing the keywords or selecting thesis type, university or thesis status from the drop-down list, this tool helps user to find appropriate thesis topic.

f) Search for teacher/student

Subpages called "Teachers" and "Students" contain lists of registered users. The teacher catalog is available to all logged-in users, however only teachers have access to the student catalog. Additionally, a search engine has been placed in each catalog.

g) Teacher profile presentation

All information provided by teachers during registration is presented in their profiles. Moreover, each teacher can complete their profile with additional information, such as: profile picture, faculty, department, publication links, teacher university website and interests. And furthermore, in profile tab "Theses topics" the list of theses topics published by teacher is displayed.

h) Student profile presentation

The process of creating a student and teacher profile is similar. Initially, the information provided by the students during registration is presented in their profiles. Student can complete the profile with additional information such as: profile photo, field of study, specialization, program degree, form of study and education level at the later time.

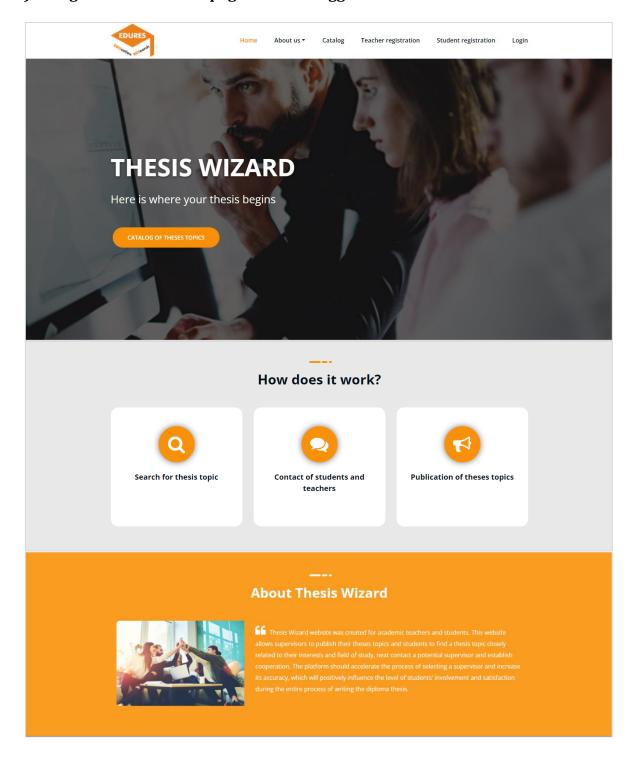
i) Account management

Each logged in user can edit their profile (change/add/remove some information) or change password.

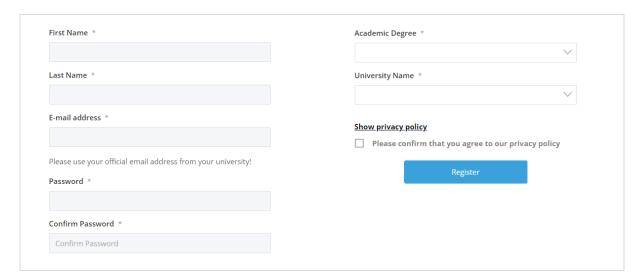
4. Implementation of the solution

Website will be available at: www.theses.prz.edu.pl after completion of the technical and formal works. Points a) to j) show a view of the selected solution entities.

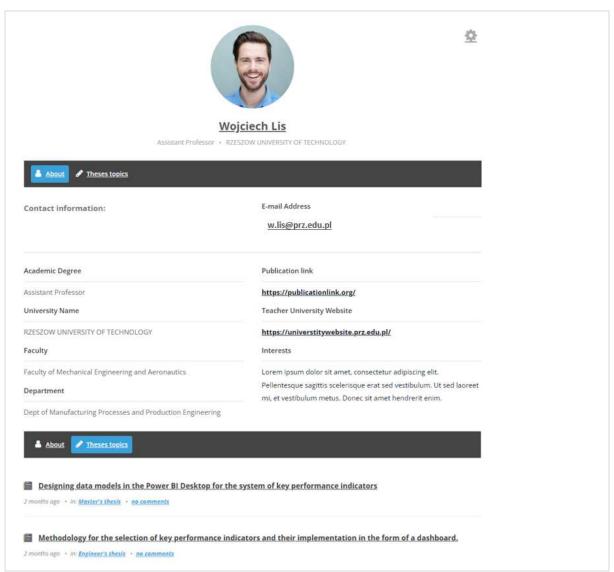
a) A fragment of the home page for an unlogged user



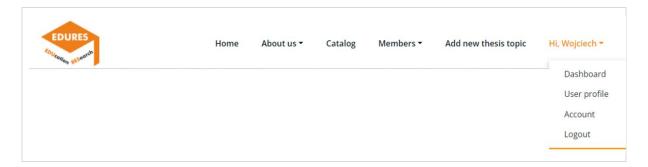
b) Teacher's registration form



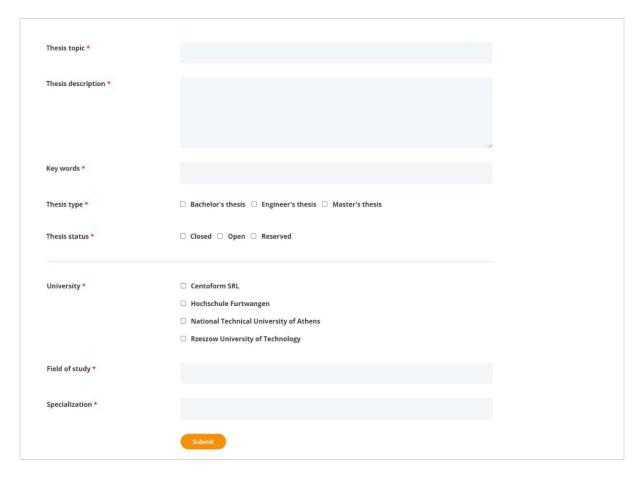
c) Teacher's profile



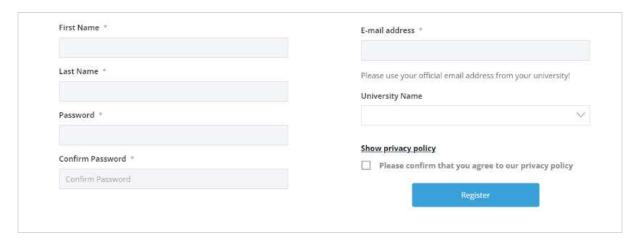
d) Menu for logged in teachers



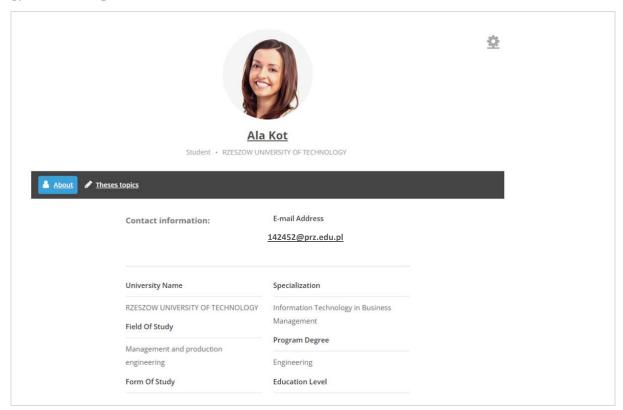
e) Form for adding a new thesis topic



f) Student's registration form



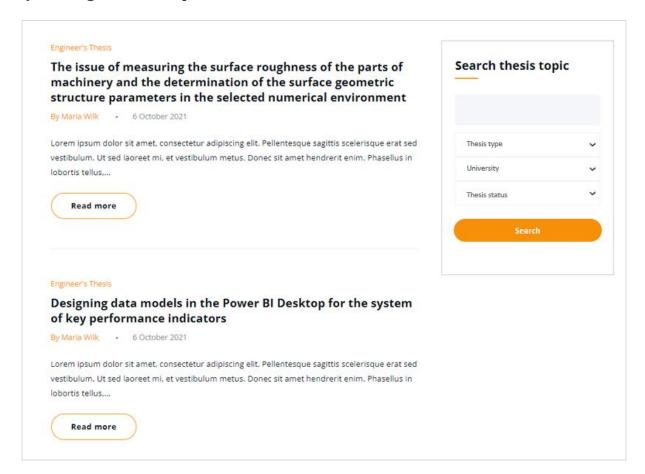
g) Student's profile



h) Menu for logged in students



i) Catalog of theses topics



j) Catalog of teachers

